Boston Police Department

Boston, Massachusetts

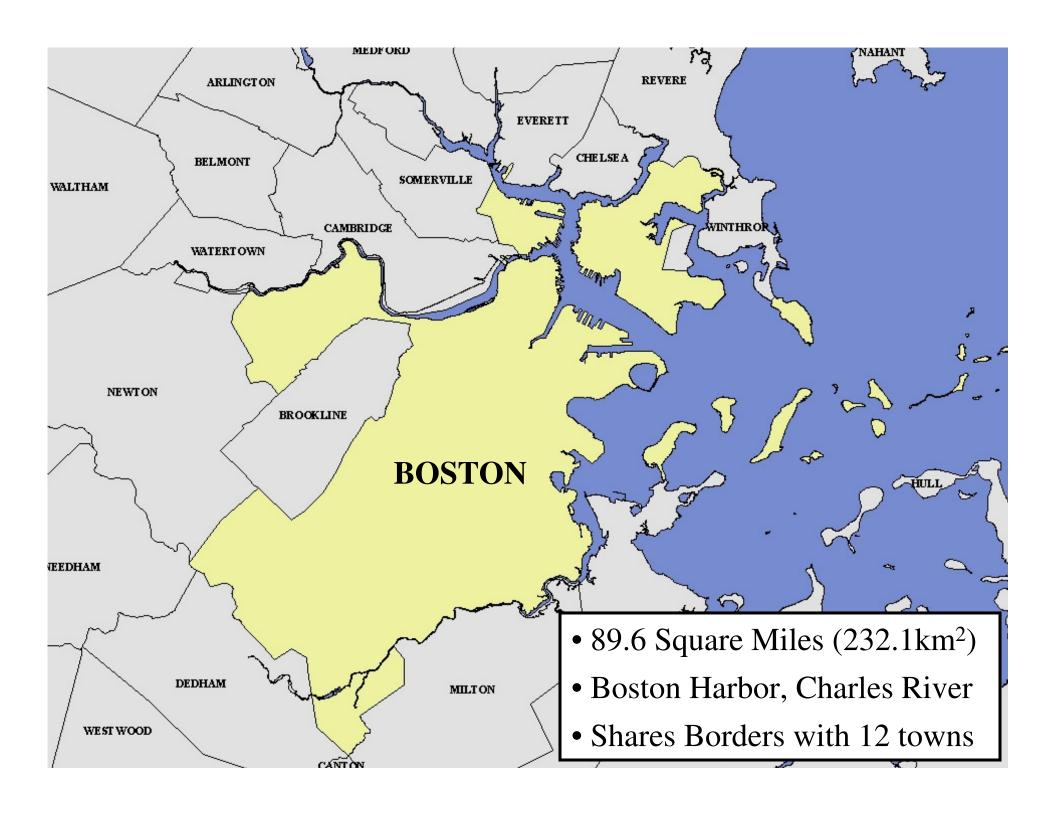
District 14 Breaking & Entering Solution Plan



Capt Mark Hayes, District 14 Commander Sgt John Flynn, District 14 Anti-Crime

Introduction to the City of Boston

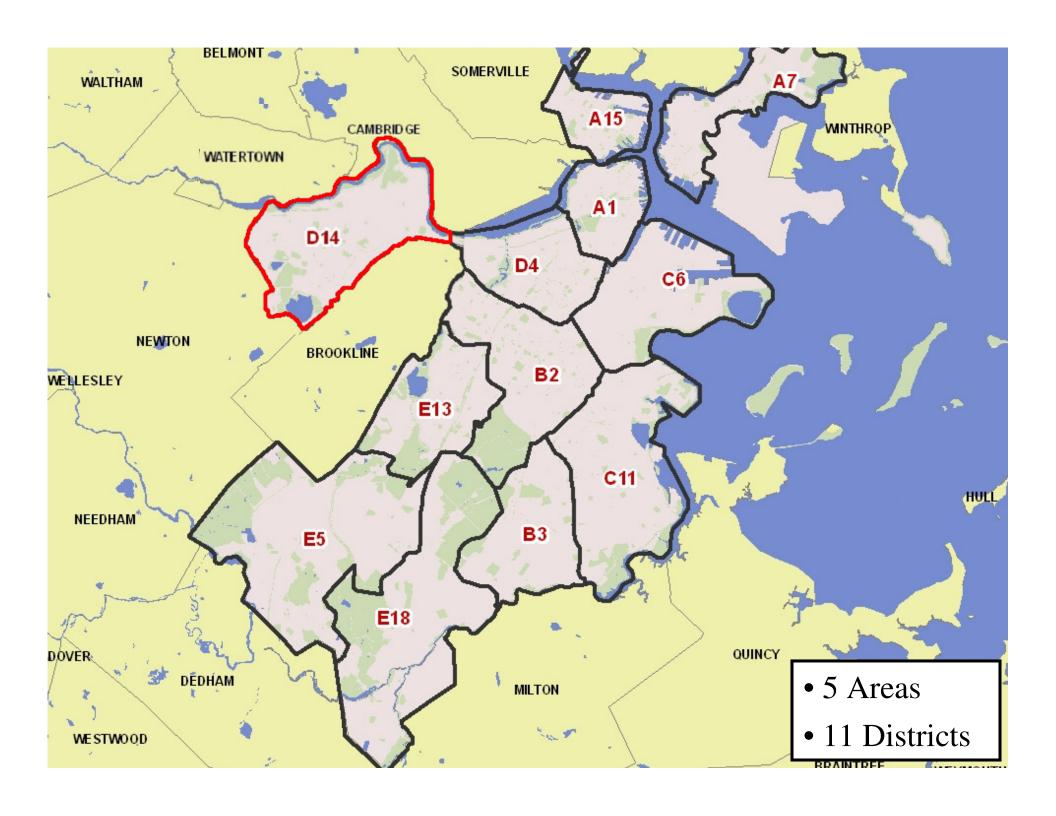


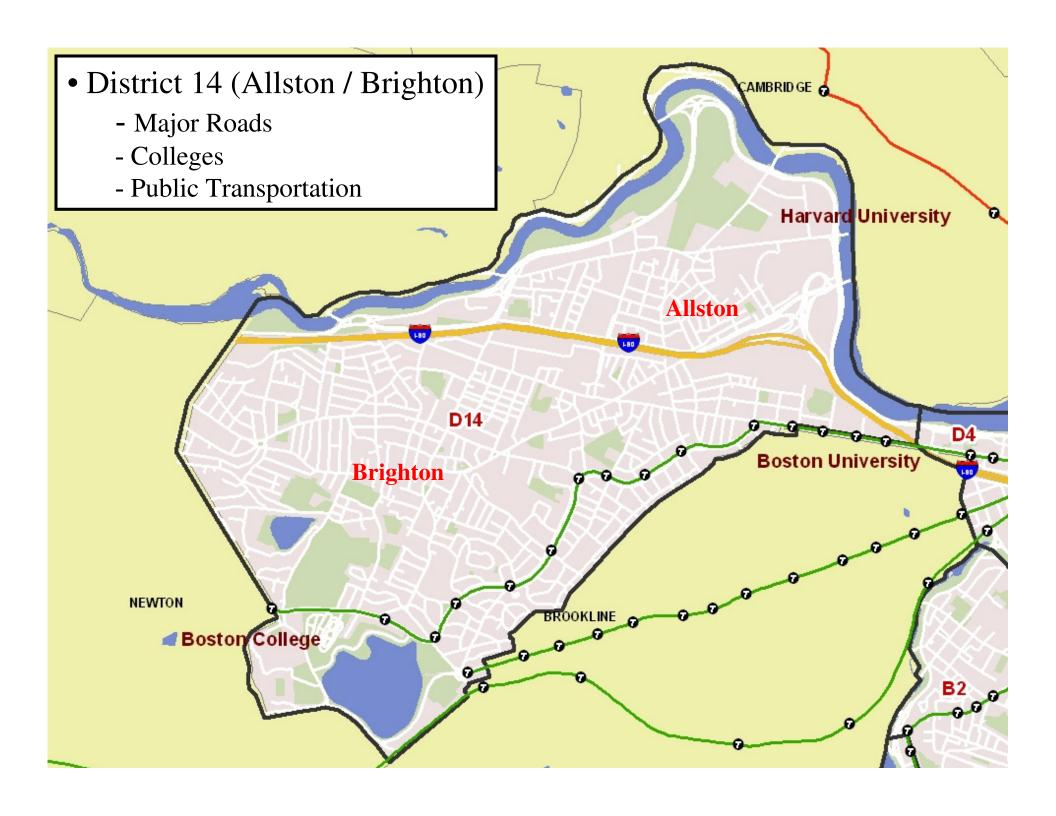




Introduction to the City of Boston

- Population of 599,351₍₂₀₀₇₎
- Daytime population increases to 2 Million
- 4th Highest major city population density (behind Chicago, New York & San Francisco)
- 4th Busiest rapid transit in the U.S.
- Approximately 2,200 Sworn Officers & 800 Civilian Personnel
- 11 Districts





Boston Police Department

D-14 Breaking & Entering Solution Plan





S.A.R.A.

- SCANNING
- ANALYSIS
- RESPONSE
- ASSESSMENT

- 1. Crime Data
- 2. Demographics
- 3. Infrastructure
- 4. Community Input

District 14
Breaking & Entering Solution Plan



A. COMPSTAT

- Biweekly statistical review of District crime data
- Communication & planning with Command Staff
- B. Boston Regional Intelligence Center (BRIC)
 - Applies classic intelligence cycle to street crime
 - Detailed analysis of gang activity and geographic crime patterns
- C. Crime Mapping
- D. Incident Reports



2004 Citywide Residential Burglary By District

| District | Total | Percent |
|----------|-------|---------|
| A1 | 177 | 4.9% |
| A15 | 91 | 2.5% |
| A7 | 206 | 5.8% |
| B2 | 400 | 11.2% |
| B3 | 226 | 6.3% |
| C11 | 516 | 14.4% |
| C6 | 234 | 6.5% |
| D14 | 651 | 18.2% |
| D4 | 447 | 12.5% |
| E13 | 311 | 8.7% |
| E18 | 205 | 5.7% |
| E5 | 117 | 3.3% |
| Total | 3581 | 100.0% |

The Allston/Brighton Area accounts for over 18% of the City's Residential Burglaries



2005 Citywide Residential Burglary By District

| District | Total | Percent |
|----------|-------|---------|
| A1 | 127 | 3.6% |
| A15 | 95 | 2.7% |
| A7 | 226 | 6.4% |
| B2 | 453 | 12.9% |
| B3 | 221 | 6.3% |
| C11 | 339 | 9.6% |
| C6 | 224 | 6.4% |
| D14 | 633 | 18.0% |
| D4 | 693 | 19.7% |
| E13 | 175 | 5.0% |
| E18 | 193 | 5.5% |
| E5 | 141 | 4.0% |
| Total | 3520 | 100.0% |

The Allston/Brighton Area accounts for over 18% of the City's Residential Burglaries



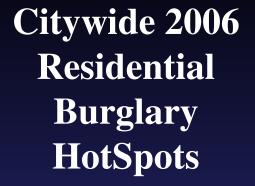
2006 Citywide Residential Burglary By District

| District | Total | Percent |
|----------|-------|---------|
| A1 | 125 | 3.9% |
| A15 | 65 | 2.0% |
| A7 | 235 | 7.4% |
| B2 | 416 | 13.1% |
| B3 | 233 | 7.3% |
| C11 | 322 | 10.1% |
| C6 | 146 | 4.6% |
| D14 | 650 | 20.5% |
| D4 | 408 | 12.8% |
| E13 | 233 | 7.3% |
| E18 | 194 | 6.1% |
| E5 | 150 | 4.7% |
| Total | 3177 | 100.0% |

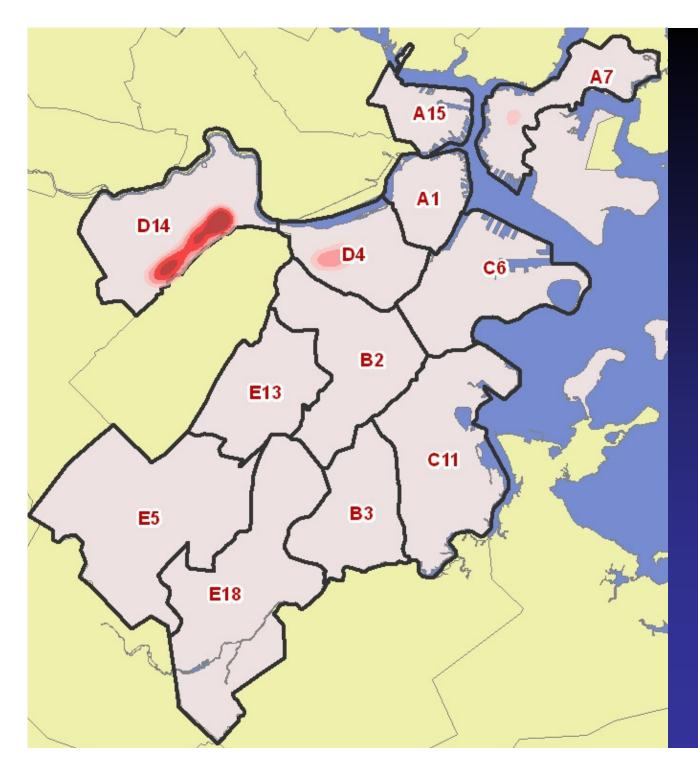
The Allston/Brighton
Area accounts for
over 20% of the City's
Residential Burglaries

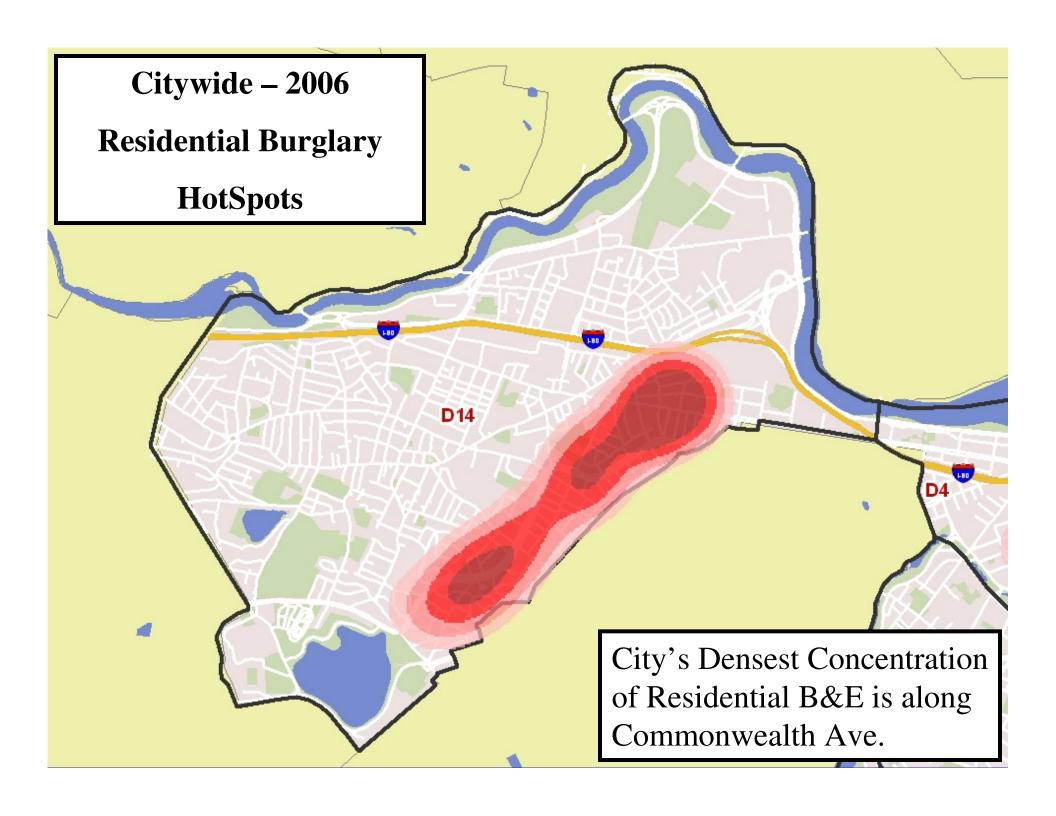
(1 out of 5 **B&Es**)





The City's primary B&E HotSpot was along one major stretch of D-14.

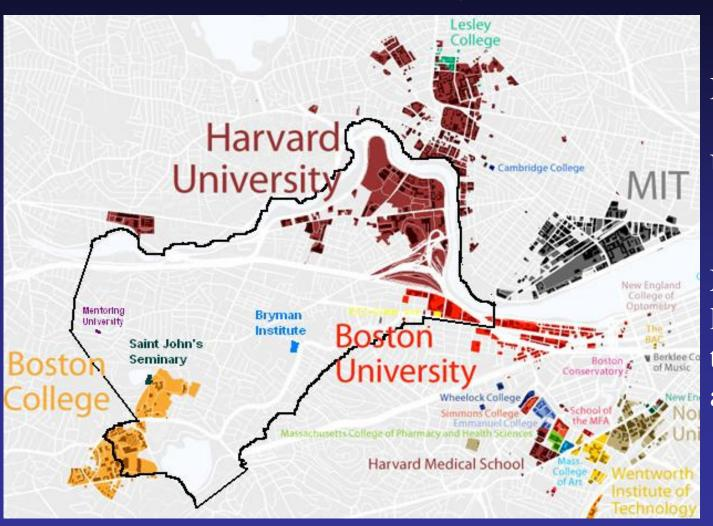






2. Demographics

District 14 Colleges & Universities



Host/Proximal to 10 Colleges & Universities

More alcohollicensed premises than any other area of the City.



2. Demographics

Allston / Brighton

A. Population

- Census population over 65,000
- 60% between 18-24 years old
- Students increase population to over 100,000

B. Housing

- 79% of housing units renter occupied
- 60% of housing units multi-family
- Majority non-family households



3. Infrastructure

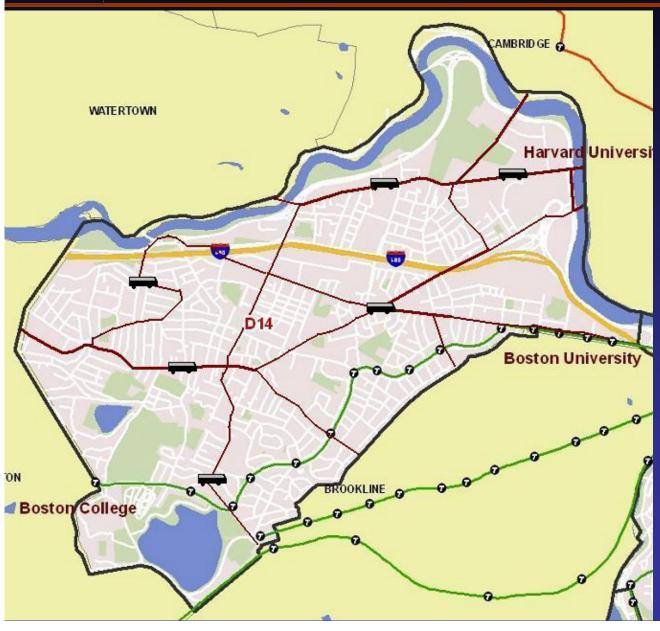
A. Residential Housing

- A number of large companies own a significant portion of the residential buildings
- Small building owners contract with large companies to help maintain & manage property
- Large Apartment Buildings / Town House Complexes / Multi-Family Homes





3. Infrastructure



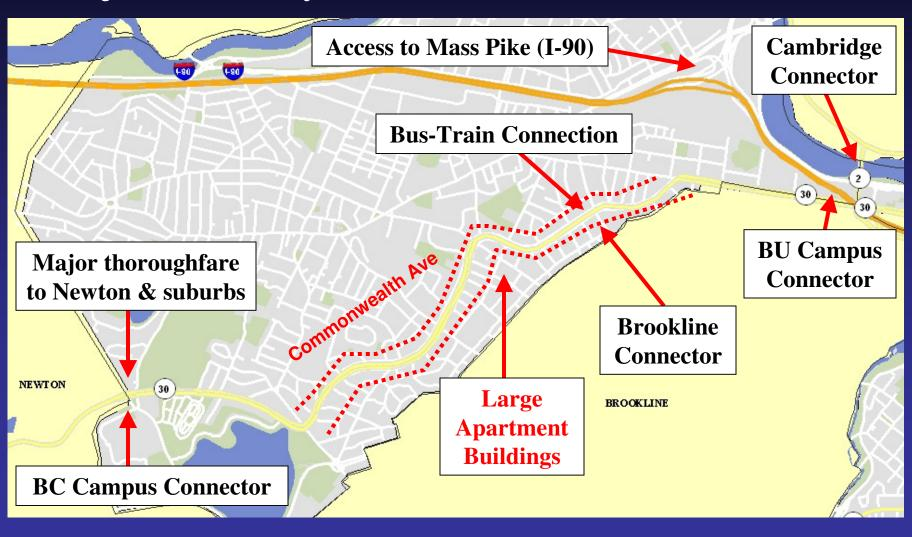
B. Public Transit System

- Aboveground Light-Rail Boarding
- Over 30,000 Riders Daily
- 8 Bus Lines



3. Infrastructure

Major Roadways – Commonwealth Ave (Rt. 30)





4. Community Input

A. Community Service Officer (CSO) Outreach

- Community meetings
- Liaisons to Colleges/Universities

B. Patrol Officer Outreach

• Department mission of neighborhood policing

C. Neighborhood Services

- Mayor's Hotline
- Council members
- University Staff & Campus Police



Summary

- Identified B&E Problem:
 - Reviewed Crime Data
 - Observed unique population & infrastructure
 - Listened to community & district officers
- Scanning Results:
 - B&E was District's #1 crime problem
 - Longstanding Police Concern
 - Community Concern



S.A.R.A.

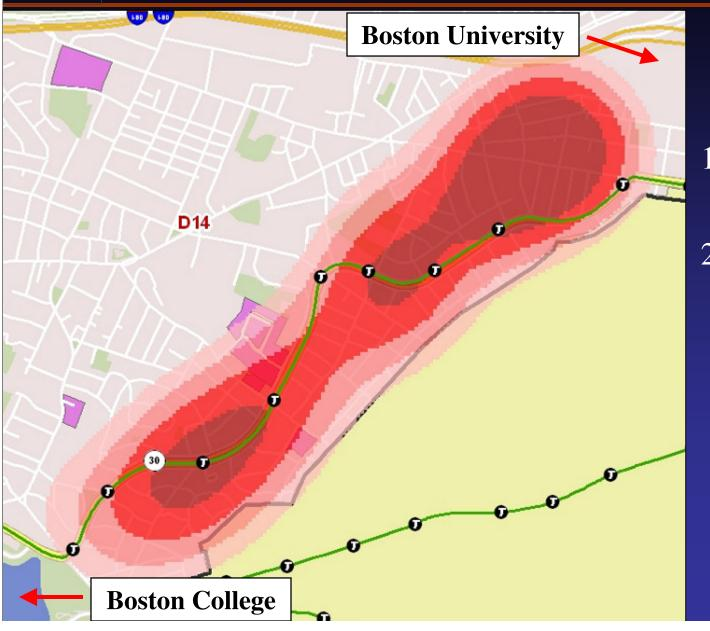
- SCANNING
- ANALYSIS
- RESPONSE
- ASSESSMENT

- 1. District Crime Data
- 2. Field Observations
- 3. Canvassing the Community
- 4. Review of Police Policies

District 14
Breaking & Entering Solution Plan



Crime Data Analysis



D-14 B&E 2006 HotSpot

- 1. Between two major colleges
- 2. Along major roadway/rail line



A. HotSpots

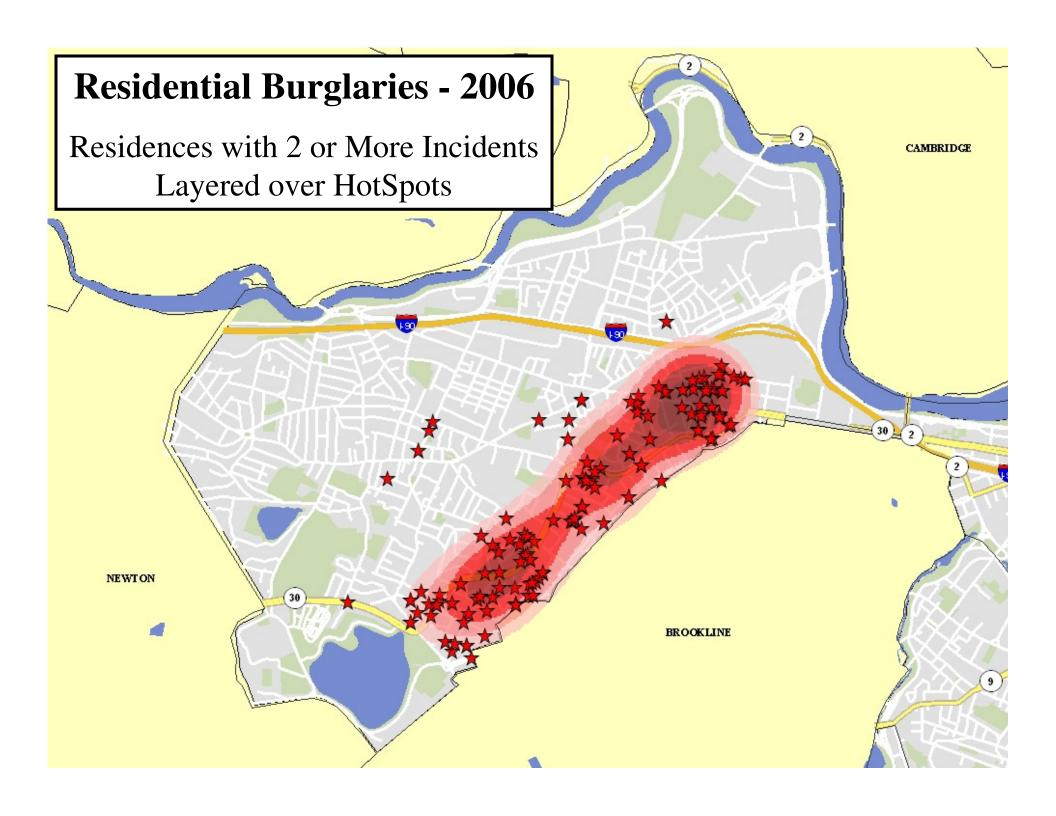
- The HotSpot was about 320 blocks² along a 2.0mi stretch of Commonwealth Ave.
- Major HotSpots occurred along Green Line Light-Rail and major intersections.
- B&E Factors
 - Ease of transportation
 - High traffic areas
 - Blend of retail and residential property

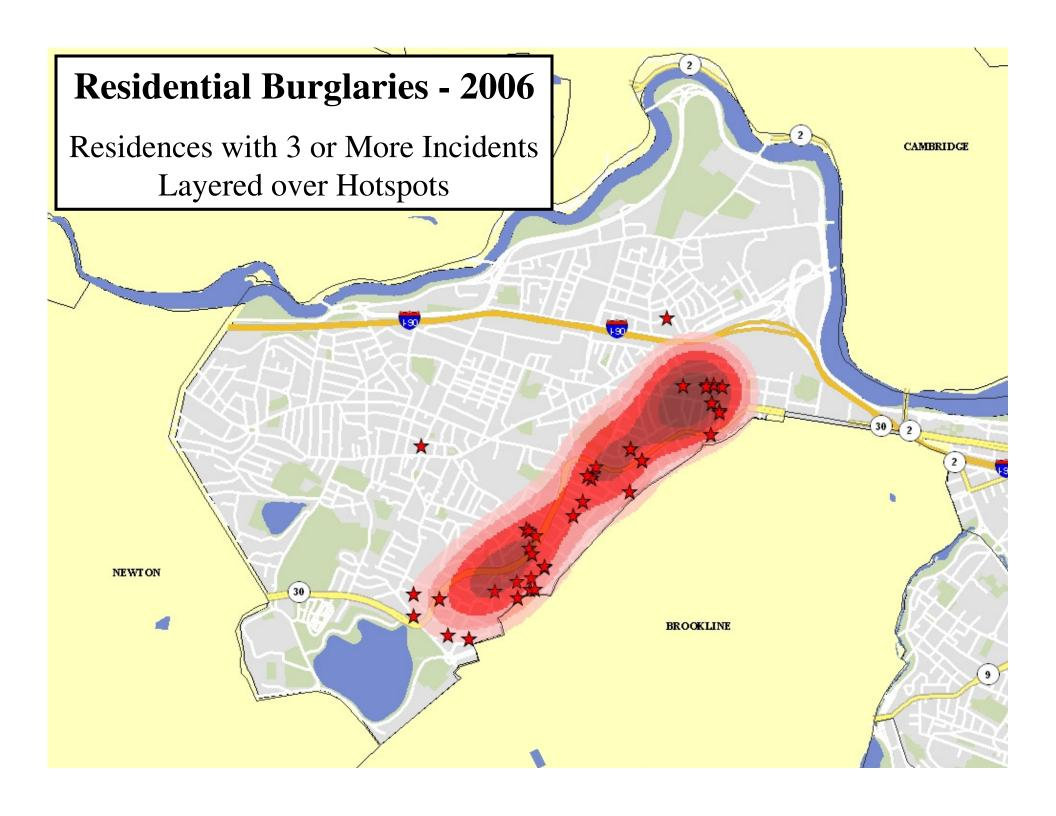


B. Repeatedly Targeted Addresses

• Buildings with multiple B&Es in 2006

| Number of B&E Incidents at Address | Number of Buildings (2006) |
|---------------------------------------|----------------------------|
| One only | 389 |
| Two or more | 134 |
| Three or more | 39 |







C. Date/Time Analysis

- B&Es during Daytime Hours
 - Work/Class Time
- B&Es during Weekends
 - Students Travel More
- B&Es during Vacation Periods
 - College Vacation Dates
- B&Es not immediately reported



D. Repeat B&E Offenders

- B&E Arrest Records
- Field Interrogation Observation (FIO) reports
 - Threshold Inquiry
- Offender Characteristics
 - Average age: 40-60 yrs old
 - History of property & drug offenses
 - At least 1 significant criminal sentence
 - Quickly out on bail
 - Many did not live in District 14



A. Property Security Checks

- On-site Visits to Buildings with 3 or More B&Es
- Identify Physical Security Problems
- Focused Visits Based on Crime Reports
- During each visit:
 - Observed & analyzed physical property
 - Talked to residents & landlords
 - Documented all findings



48 Brighton Ave.

• Reports indicated that in 4 of 5 instances, entry was made through a window



← Rear alley obscured from street view



2. Field Observations – 48 Brighton Ave

- Side door leading to basement laundry room without a lock
- Residents aware that entire building could be accessed from laundry room
- The management company had an office within that same building











↑ Windows on ground level without bars or ↑ obstructions (tall bushes) offer easy entry







↑ Windows that have not been maintained or repaired ↑ are visible hints that a target is vulnerable







↑ Windows that have not been maintained or repaired ↑ are visible hints that a target is vulnerable.







↑ Windows with air conditioners are easy targets ↑







↑ Doors with malfunctioning or fake locks ↑









↑ Doors that do not close securely ↑



Doors that could easily be opened using a flyer found in the hallway







↑ Some buildings have undefined property lines that ↑ allow people to cut through the lot to another street







↑ Long alleys in rear of buildings out of view of the street ↑





3. Canvassing the Community

- Commonly Identified Problems:
 - Repairs not made in a timely manner
 - Maintenance Workers without IDs or Uniforms
 - Failure to Notifying Tenants:
 - Work being done on building
 - Realtors showing apartment or house
 - Tracking Master keys
 - Who has them? Who needs them?



3. Canvassing the Community

The Noe Case


- November 2006 and January 2007 sudden increase in burglaries with no signs of forced entry
- During canvassing, officers found that neighbors had been home, had a plumber suddenly enter their residence & then leave
- Buildings were owned by the same management company
- Management company lost track of sets of maintenance keys
- In total, former maintenance worker responsible for 30-40 B&Es using lost keys



4. Review of Police Policies

- Reviewed Incident Reports
- Consulted Command Staff
- Found that B&Es were not sufficiently prioritized:
 - Insufficient canvassing
 - Incomplete incident reports
 - Minimal use of Detectives & Crime Scene Response (CSR)
 - Insufficient supervisor review

* Delayed reporting of B&Es by residents contributed to incomplete police reports.



Summary

- In-Depth Analysis of B&E Problem:
 - B&E Incident Reports and Maps (Quantitative)
 - Building and Tenant Observations (Qualitative)
 - Policy Review
- Analysis Results:
 - B&Es Occurred in Certain Locations
 - Physical Conditions Contributed
 - Maintenance Policies Contributed
 - Tenant Schedules/Behavior Influenced B&E
 - Police Investigative Practices could be Enhanced



S.A.R.A.

- SCANNING
- ANALYSIS
- RESPONSE
- ASSESSMENT

- 1. Creating Partnerships
- 2. Community Education
- 3. Leveraging Existing Resources
- 4. Special Initiatives

District 14
Breaking & Entering Solution Plan



A. Neighboring Police Departments

- Brookline Police Department
 - Every morning D-14 emails the previous night's incident reports to Brookline detectives
 - Copy of Offender Watch List also forwarded to Brookline patrol units
- Newton & Cambridge Police Departments
 - Share information on trends & active offenders
 - D-14 receives Newton & Cambridge crime bulletins
- University Police Departments
 - D-14 forwards incident reports involving students
 - University Police Chiefs meet with D-14 Captain



B. Court System

- Judges
 - Buy into B&E as priority for district
 - Made aware of trespassing arrest plans
 - Sought higher bail
- District Attorney
 - Buy into B&E as priority for district
 - Utilize B&E related statutes
- Probation
 - Enforcement of probation terms



C. City Services

- Boston Housing Inspection Division
 - Enforces State Sanitary Code & City of Boston ordinances on public & private housing
 - B&E incident reports with housing deficiencies forward to Inspector
 - Inspector on-call in the district
- Public Works
 - Maintain Public Spaces and Utilities



D. Community Partners

- Building Owners / Property Managers
 - Information meetings
 - Uphold legal responsibilities
- Residents/Tenants
 - Community education and information sharing
- Letter Carriers/UPS
 - Unique knowledge of their "beat"
 - Asked to report suspicious behavior



A. Meetings with Building Owners

- Building Owners/Managers with properties with 3 or more B&Es in 2006
- PowerPoint included pictures of each owner's property
- Message that profitability & safety go hand-in-hand
 - Safer buildings are more attractive to potential tenants
 - Better security means lower maintenance costs
- Housing Division Inspector attended
- Doorknob hangers & flyers with safety tips were distributed



A. Meetings with Building Owners

- First Meeting February 2007
- Showed B&E stats to show scope of the problem
- Inspector presented existing housing laws
- Read letter written by victimized resident to the Mayor
- Offered suggestions for improvements
- Agreed to meet again in 3 months



B. Community Handouts

BOSTON INSPECTIONAL SERVICES

HOUSING DIVISION

RENTAL INSPECTIONS



"We care about your home"



Mayor Thomas M.
Menino
City of Boston

William J. Good III, Commissioner Dion S. Irish, Assistant Commissioner Steven G. O'Donnell, Program Coordinator

Boston Inspectional Services






B. Community Handouts

Remember, Criminals are opportunists!!

BE SAFE

Boston Police Department

Self Defense Course from the Boston F



YOUr Safety Begins With **You**Some easy ways to make yourself less likely to be come a victim of a crime!!

please be aware of the and subsequent penalties.

1) Disturbing the peace-

People can and have been arrested for disturbing the peace in their own home.



A. Internal Policy Changes

- District Detectives required to respond to all B&Es
 - Dispatchers instructed to send Detective to each call
 - Patrol Supervisors respond during last half shifts
- Detectives encouraged to use CSR Unit to process
 B&E scenes
 - Freed up Detective's time for other investigative steps
 - CSR Unit made more available by Headquarters
- All incident reports:
 - Must include detailed notes of canvassing
 - Are reviewed by a supervisor



B. Targeted Patrols

- Plain-clothes Anti-Crime Units beefed up patrols in most severe HotSpots
- Anti-Crime Unit used plain-clothes officers on walking beats
- Increased access to unmarked and undercover vehicles
- Patrol Officers notified of repeat incident locations
- Patrol Officers were given Watch Lists




C. Targeting Career Criminals

- Majority of B&Es committed by a small number of offenders
- Watch List of known offenders
 - Active or with previous D-14 B&E arrests
 - Distributed to Patrol cars for quick reference
 - Updated based on arrests & FIOs



C. Targeting Career Criminals

- "Common & Notorious Thief" Massachusetts
 Criminal Law Statute
- Designation carries possible 20 yr prison term
 - Powerful bargaining tool with offenders & for setting higher bail
- The criminal record of every B&E arrestee was reviewed
 - If record met criteria of statute a supplemental incident report & the charge were added



C. Targeting Career Criminals

Chapter 266: Section 40. Common and notorious thief

Section 40. Whoever, having been convicted, upon indictment, of larceny or of being accessory to larceny before the fact, afterward commits a larceny or is accessory thereto before the fact, and is convicted thereof upon indictment, and whoever is convicted at the same sitting of the court, as principal or accessory before the fact, of three distinct larcenies, shall be adjudged a **common and notorious thief**, and shall be punished by imprisonment in the state prison for **not more than twenty years** or in jail for not more than two and one half years.



D. City Services

- Housing Inspection Division
 - Had an Inspector on-call in the District for whenever a building issue would arise
 - Guided building owners and managers through the process of upgrading physical security
- Public Works
 - Repaired lighting failures along large stretch of Commonwealth Ave.



D. Housing Inspection Division

The Massachusetts Department of Public Health establishes regulations detailing the standards, which must be maintained by the occupants and owners of housing. These regulations protect the health, safety and well being of Massachusetts's citizens and are found in Chapter II of the State Sanitary Code [105 CMR 410.000] entitled Minimum Standards of Fitness for Human Habitation.



D. Housing Inspection Division

Security

All dwellings $\underline{must\ be\ secured}$ against unlawful entry. [410.480(A)]

Entry doors to the dwelling and the dwelling unit and every opening exterior window of a dwelling must be secured against unlawful entry and fitted with a <u>functioning locking devise</u>. [410.480(B),(D)&(E)]

The main entry door of a dwelling with three or more dwelling units must be equipped to close and lock automatically. Every door of the main common entryway and every exterior door leading into the dwelling other than the door of the main common entryway, which is equipped as described above, must be equipped with an operating lock. [410.480(C)]



D. Housing Inspection Division


The owner of a dwelling is <u>required to post</u> a notice which is constructed of durable material and which is no smaller than 20 square inches in size <u>listing the owner's name</u>, <u>address and telephone number</u> if he/she does not live in the dwelling or have a manager living in the dwelling. If the owner is a realty trust or partnership, the name, address and telephone number of the managing trustee or partner must be posted. If the owner is a corporation, the name, address and telephone number of the president of the corporation shall be posted. [410.481]



4. Special Initiatives

A. Applying Spring Brake

• Reduce B&Es during College Spring Break



- Locations with 3 or more B&Es
- Plain-clothes officers & sergeants
- Officers most familiar with areas
- Property Information Forms
- Also implemented in May, post-graduation



4. Targeting HotSpots

APPLYING SPRING BRAKE - PHASE TWO PROPERTY INFORMATION FORM

| | Officer Call Sign: | |
|--|--|----------------|
| | | |
| Address: | | |
| Building Owner: By law information should be for | Owner ph und inside front door in common area – if not | one: |
| "No Trespassing" Sign If Yes, how many and whe | Yes No ere are they located: | |
| Camera System | Yes No | |
| If Yes, how many and whe | re are they located: | |
| | re are they located: general information that you find relative to se | |
| Property Condition – Give g Exterior - | general information that you find relative to se | curity issues. |
| Property Condition – Give g Exterior - Doors | general information that you find relative to se | curity issues. |
| Property Condition – Give g Exterior - Doors Windows | general information that you find relative to se | curity issues. |
| Property Condition – Give g Exterior - Doors Windows Lighting | general information that you find relative to se | curity issues. |
| Property Condition – Give g Exterior - Doors Windows Lighting Interior - | general information that you find relative to se | curity issues. |
| Property Condition – Give g Exterior - Doors Windows Lighting Interior - Front Entry | general information that you find relative to se | curity issues. |
| Property Condition – Give g Exterior - Doors Windows Lighting Interior - Front Entry Common Areas | general information that you find relative to se | curity issues. |



4. Targeting HotSpots

B. Operation Fall Cleanup

- College move-in week, August 31st-September 6th.
- Period of increased traffic & decreased guardianship
 - August 31st is last day of most leases
 - September 1st is first day of most leases
 - Moving vans, Strangers, Open doors
- Emphasis on police visibility & info sharing



Summary

- Response to B&E Problem:
 - Spurred physical improvements
 - Educated the community
 - Improved police practices
- Response Results:
 - Fostered partnerships & shared responsibility
 - Leveraged existing resources
 - Emphasized immediate & long-term goals



S.A.R.A.

- SCANNING
- ANALYSIS
- RESPONSE
- ASSESSMENT

- 1. Partnerships
- 2. D-14 B&E Rates

District 14
Breaking & Entering Solution Plan



1. Partnerships

A. Building & Property Outcomes

- Added "No Trespassing" Signs
- Security Measures
 - Locks
 - Cameras
 - Lighting
- Reported Decreased Maintenance Costs



1. Partnerships

B. Courts

12 major arrests for "Common & Notorious Thief"

- S. Rogers: Age 54, 90 Adult Arraignments sentenced 4-6 yrs
- W. Garrett: Age 60, 88 Adult Arraignments—sentenced 2-3 yrs
- P. Guilmette: Age 59, 130 Adult Arraignments—sentenced 7-9 yrs
- R. Lombard: Age 43, 67 Adult Arraignments—sentenced 3 yrs
- F. Abernathy: Age 44, 114 Adult Arraignments sentenced 20 yrs
- D. Brun: Age 62, 109 Adult Arraignments Awaiting trial



HOW MUCH DO YOU HAVE?

News & Opinion Home

Sports

Entertainment

Business

Inside Track

Blogs

Photos & Media

Carfind

2008 Campaign

Local / Regional

Columnists & Opinion

National International Police Blotter

Obituaries & Death Noti-







Clean Sweep

Old BPD strategy cleans up 'common & notorious' thugs



By Jessica Van Sack / The Beat Monday, March 24, 2008 - Updated 161d 18h ago + Recent Articles + Recent Blog Entries + Email + Bio















It was February 2007, and Allston/Brighton was being plundered. Thieves were relentlessly ripping off the same buildings over and over - almost for sport. A whopping 39 buildings were each hit three times or more in 2006.

Enter Sgt. John N. Flynn, a former prosecutor, who was assigned to Brighton at the height of a breaking-and-entering scourge. He dispatched more cops to "hotspot® areas. Building management companies got with the program, installing surveillance cameras and other security measures.

The article you requested has been archived

All coverage within BostonHerald.com from the last 7 days remains free of charge. Articles do not always include original photos, charts or graphics.

Click for access to article within the archive.











Franklin Abernathy.

TOP ARTICLES IN NEWS & OPINION

Sarah Palin's one cool customer

By Michael Graham

Baby drama unfolds on Sarah Palin's campaign trail By Hillary Chabot

Bloggers in attack mode get personal

By Jessica Van Sack



Q: Which candidate was ranked 894 out of 899 students in college?



Home

News & Opinion

Sports

Entertainment

Business

Inside Track

Bloas

Media Center

Carfind

Homefind

Jobfine

Sports Blogs News & Business Blogs Entertainment Blogs

Get out of Brighton!

Check out The Beat today, which highlights four crooks that the BPD cops in District 14 Brighton took of the street. There were several other notable arrests over the last year as cops tackled the neighborhood's infamous burglary problem.

Here are some characters who didn't make the cut. And if you live in Brighton and you see these knuckleheads lurking around, check your locks...



Dane "the mole" Brun, who was on a Suffolk County Sheriff's Department work-release program last March when cops caught him peering into the back window of 219 Harvard Ave... trespassing in an area inundated with break-ins. His history includes more than a dozen robbery convictions. He committed a burglary while on parole 2006. His excuse when cops caught up to him? That he was looking for the late Mr. Butch, who by the way was listed as a "top 10 impact player" in Brighton. You aren't surprised, are you?



Ronald J. Lombardi, 42, apparently not the sharpest shank. When cops allegedly found him with a backpack filled with stolen marijuana (and other assorted goods) in September, he understandably wanted to shift attention from the matter at hand. So he suggested cops go after the tenants, proclaiming, "they've got grass!!" Also found on Lombardo: European currency stolen from the Community of Faith Christian parish on Washington St., allegedly.

This entry was posted on Monday, March 24th, 2008 at 10:07 am and is filed under BPD, public safety,



news in Europe and covered South Shore towns before joining the Herald.

She works out of City Hall where you can send tips to jvansack@bostonherald.com

XML RSS Feed

SEARCH



RECENT POSTS

- Boxers or briefs for alleged coke-carrying crook?
- And the winners are ...
- JP homicide victim identified
- Police probe JP homicide
- City now enforcing anti-prostitution ordinance
- State Police bust alleged home-invader
- MBTA launches campaign to "expose" subway gropers
- Officer on detail helps deliver baby in traffic
- Bay State sex offender collared in Vegas
- BPD homicide makes three arrests
- Help solve Chelsea murder mystery
- Peter Pan perv
- Archives



1. Partnerships

C. Housing Inspection Division

• Utilized by BPD Districts as Part of Regular Protocol



1. Partnerships

D. Neighboring Police Partnerships

- Continue to Share Information
- B&E in Brookline decreased
 - 147 incidents in 2006 to 118 in 2007
 - 47 incidents in first-half 2007 to 35 in 2008
- Brookline PD reported no displacement
- Shared intelligence led to repeat offender arrests



A. Applying Spring Brake

| University Calendar | Date Range | B&Es 2006 | B&Es 2007 | Percent Change |
|------------------------|--------------------|--------------|--------------|-------------------|
| Spring Break | March 3 – March 17 | 27 | 7 | -74% |
| End of School Year | May 12 – May18 | 12 | 5 | -58% |



B. Repeatedly Targeted Addresses

• The buildings that had been repeatedly targeted in the past are no longer frequent targets.

| Incidents at Address | 2006 | 2007 | 2008 YTD |
|-------------------------|------|------|-------------|
| One | 389 | 332 | 108 |
| Two or more | 134 | 41 | 5 |
| Three or more | 39 | 8 | 0 |

None of the Repeat Incident Addresses are owned by Building Managers who attended the meetings



2007 Citywide Residential Burglary By District


| District | Total | Percent |
|----------|-------|---------|
| A1 | 132 | 4.2% |
| A15 | 59 | 1.9% |
| A7 | 153 | 4.9% |
| B2 | 417 | 13.3% |
| B3 | 291 | 9.3% |
| C11 | 440 | 14.0% |
| C6 | 216 | 6.9% |
| D14 | 390 | 12.4% |
| D4 | 422 | 13.4% |
| E13 | 285 | 9.1% |
| E18 | 182 | 5.8% |
| E5 | 153 | 4.9% |
| Total | 3140 | 100.0% |

In 2006, D-14 accounted for over 20% of the City's Residential Burglaries

Most in the City

In 2007, D-14 accounted for over 12% of the City's Residential Burglaries

4th in the City



Jan 1-Aug 25, 2008 Citywide Residential Burglary By District

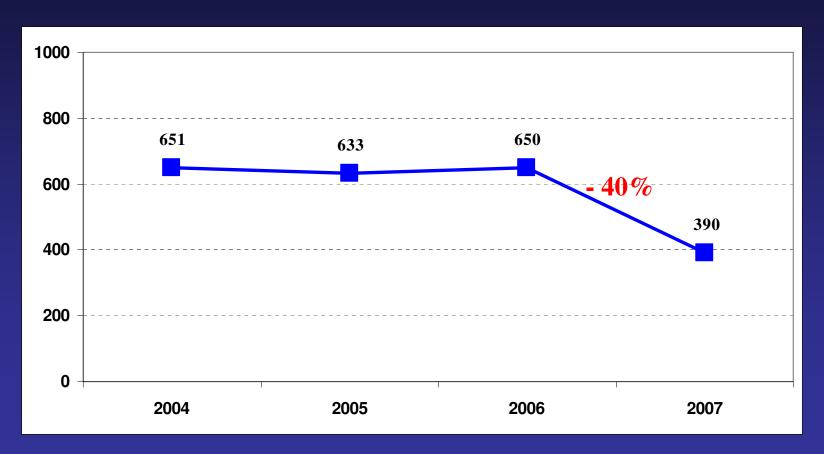
| District | Total | Percent |
|----------|-------|---------|
| A1 | 59 | 3.7% |
| A15 | 34 | 2.1% |
| A7 | 84 | 5.3% |
| B2 | 203 | 12.8% |
| B3 | 168 | 10.6% |
| C11 | 251 | 15.9% |
| C6 | 89 | 5.6% |
| D14 | 113 | 7.1% |
| D4 | 283 | 17.9% |
| E13 | 124 | 7.8% |
| E18 | 98 | 6.2% |
| E5 | 77 | 4.9% |
| Total | 1583 | 100.0% |

2008 Year-to-Date, D-14 accounts for 7% of the City's Residential Burglaries

6th in the City

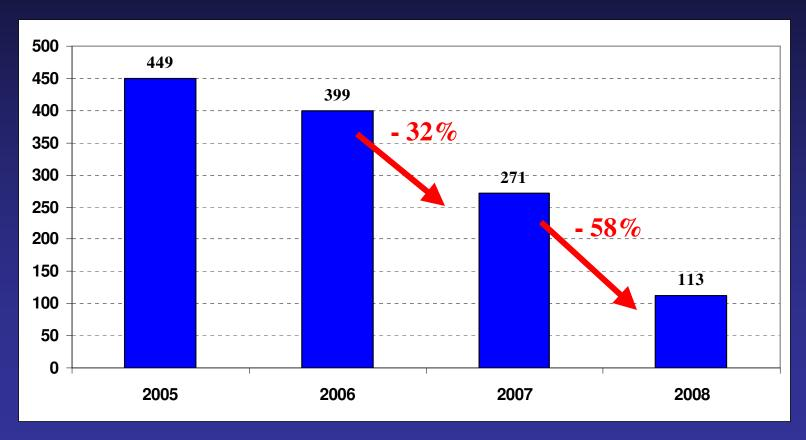


District 14 Residential Burglary 2004-2007





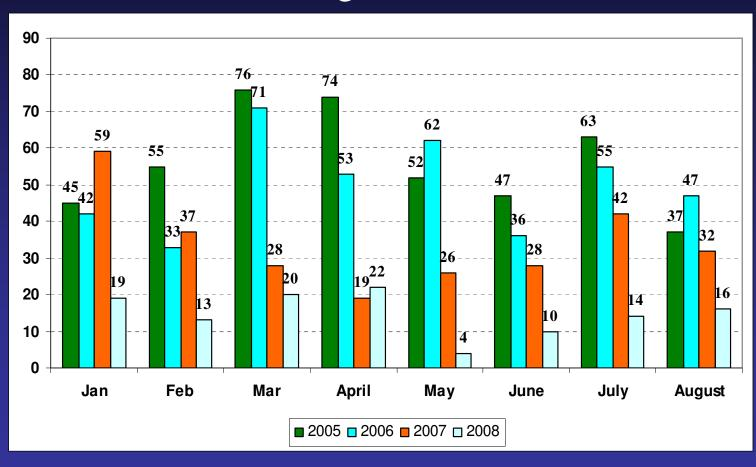
District 14 Residential Burglary Jan. 1 – Aug. 25, 2008



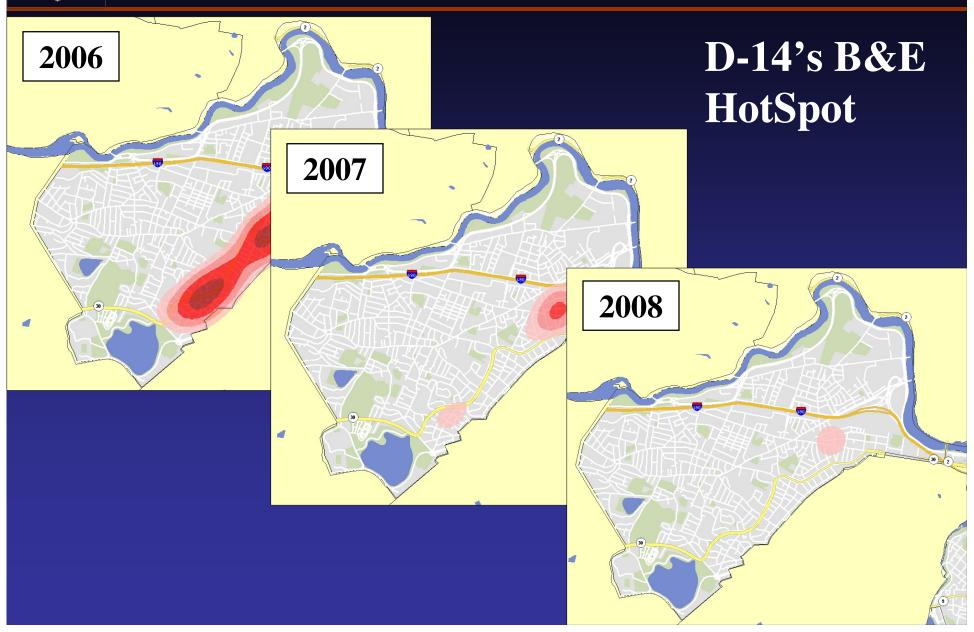
2008 showed a 72% decrease as compared to 2006



Residential Burglary Jan. 1 – Aug. 25, 2005-2008









Summary

- Assessment of B&E Solution Plan:
 - Program & Partnership Evaluation (micro)
 - B&E Reduction (macro)
 - Crime Stats (quantitative)
 - Community Response (qualitative)
- Results of B&E Solution Plan:
 - Unprecedented Decrease of B&E
 - Immediate & Sustained Reduction
 - Model Replicated in Other Districts

Boston Police Department

Our Mission is Neighborhood Policing Prevention, Intervention & Enforcement



Questions?